CONDENSED MATTER: STRUCTURAL, MECHANICAL, AND THERMAL PROPERTIES

Experimental investigation of evaporative cooling mixture of bosonic ⁸⁷Rb and fermionic ⁴⁰K atoms with microwave and radio frequency radiation

To cite this article: Peng-Jun Wang et al 2011 Chinese Phys. B 20 016701

View the article online for updates and enhancements.

Related content

- Feshbach resonances in an ultracold mixture of ⁸⁷Rb and ⁴⁰K
- Heteronuclear quantum gas mixtures
- <u>Species-selective microwave cooling of a mixture of rubidium and caesium atoms</u>

Recent citations

- Enhanced optical molasses cooling for Cs atoms with largely detuned cooling lasers Di Zhang et al
- <u>State Preparation in a Cold Atom Clock by Optical Pumping</u>
 Yu-Xiong Duan *et al*
- Precision Frequency Measurement of 87Rb 5S_{4/2} (F = 2)5D_{5/2} (F = 4) Two-Photon Transition through a Fiber-Based Optical Frequency Comb Wei Xia et al

Experimental investigation of evaporative cooling mixture of bosonic ⁸⁷Rb and fermionic ⁴⁰K atoms with microwave and radio frequency radiation*

Wang Peng-Jun(王鹏军), Xiong De-Zhi(熊德智), Fu Zheng-Kun(付正坤), and Zhang Jing(张 靖)[†]

State Key Laboratory of Quantum Optics and Quantum Optics Devices, Institute of Opto-Electronics, Shanxi University, Taiyuan 030006, China

(Received 21 June 2010; revised manuscript received 10 July 2010)

We investigate sympathetic cooling fermions 40 K by evaporatively cooling bosonic 87 Rb atoms in a magnetic trap with microwave and radio frequency induced evaporations in detail. The mixture of bosonic and fermionic atoms is prepared in their polarized spin states $|F=9/2, m_F=9/2\rangle$ for 40 K and $|F=2, m_F=2\rangle$ for 87 Rb, which is trapped in Quadrupole–Ioffe–Configuration trap. Comparing microwave with radio frequency evaporatively cooling bosonic 87 Rb atoms with sympathetically cooling Fermi gas 40 K, we find that the presence of rubidium atoms in the $|2,1\rangle$ Zeeman states, which are generated in the evaporative process, gives rise to a significant loss of 40 K due to inelastic collisions. Thus, the rubidium atoms populated in the $|2,1\rangle$ Zeeman states should be removed in order to effectively perform sympathetically cooling 40 K with the evaporatively cooled 87 Rb atoms.

Keywords: microwave and radio frequency induced evaporation, sympathetically cooling, inelastic collisions

PACS: 67.85.Pq, 37.10.De, 64.70.fm, 32.10.Fn **DOI:** 10.1088/1674-1056/20/1/016701

1. Introduction

Since the fist realization of quantum degeneracy mixture of bosonic ⁷Li and fermionic ⁶Li atoms, ^[1,2] degenerate Bose–Fermi mixture, which rarely occurs in nature, has become one of the central topics of the physics of ultracold gases, and attracted much attention in experiment and theory in many body problem, ^[3] strongly interacting quantum regime, ^[4] production of ultracold heteronuclear molecules ^[5] and so on. In the most experiments on ultracold atoms and atomic mixtures, the atoms are trapped in conservative magnetic potentials and ultracold temperatures are reached through evaporative cooling, for instance, with radio frequency (RF) and microwave (MW).

The different evaporation methods have different applicabilities and efficiencies. The use of MW radiation in evaporative cooling has been explored by a number of groups and it has become a common technique in the field of ultracold atoms. $^{[6-10]}$ The utilization of MW radiation for evaporative cooling of 87 Rb in the $|2,2\rangle$ state will induce the generation of 87 Rb

atoms in the $|2,1\rangle$ state, which was also reported in Refs. [6]–[9]. The impurity of 87 Rb atoms in the $|2,1\rangle$ state will affect the efficient sympathetic cooling in ultracold Fermi-Bose atomic mixtures. For instance, in the sympathetic cooling of ⁴¹K by ⁸⁷Rb, ^[6] it was observed that K atoms were lost in the first part of evaporation, which was attributed to the inelastic collisions with the impurity. Another group found that the evaporation efficiency for ⁴⁰K atoms could be improve significantly by continuously removing the ⁸⁷Rb atoms in the $|2,1\rangle$ state. [8] For the sympathetic cooling of ¹³³Cs by ⁸⁷Rb,^[9] it was found that the atoms in the $|2,1\rangle$ state became significantly populated when evaporatively cooling ⁸⁷Rb. For the sympathetic cooling of ⁶Li by ⁸⁷Rb, ^[7] the presence of $|2,1\rangle$ or $|1,1\rangle$ atoms leads to large inelastic ⁶Li losses at high densities and prevents the achievement of Fermi degeneracy. In order to remove the $|2,1\rangle$ state atom from the trap, the method was used in which the microwave carrier frequency tuned to the $|2,1\rangle-|1,0\rangle$ transition for atoms at the trap centre. $^{[7-10]}$

In the sympathetic cooling of ⁴⁰K by ⁸⁷Rb, many

^{*}Project supported by the National Science Foundation for Distinguished Young Scholars of China (Grant No. 10725416), the National Basic Research Program of China (Grant No. 2006CB921101 and 2011CB921601), the National Science Foundation NSFC Project for Excellent Research Team, China (Grant No. 60821004).

[†]Corresponding author. E-mail: jzhang74@sxu.edu.cn

 $[\]textcircled{\text{c}}$ 2011 Chinese Physical Society and IOP Publishing Ltd

groups adopted the RF radiation for evaporative cooling of ⁸⁷Rb, and some groups utilized the MW radiation. In the present paper, we study two ways in detail: RF and MW induced evaporative cooling, for a mixture of ultra-cold ⁸⁷Rb and ⁴⁰K atoms in a magnetic trap in order to explore sympathetic cooling and the collisional rethermalization between the two species. By the comparison, we present their difference clearly, which may be conducive to choosing and optimizing the evaporative cooling.

The present paper is organized as follows. We present the experimental setup for the preparation of the cold Rb-K mixture, the generation of RF and MW radiations and their interactions with the atomic sample in Section 2. In Section 3 we observe the realization of a quantum degenerate mixture of bosonic ⁸⁷Rb and fermionic ⁴⁰K atoms by using the RF induced evaporative cooling and an obvious loss of the K atom number during the microwave induced evaporative cooling. The loss of the K atom number is due to the presence of the 87 Rb atoms in the $|2,1\rangle$ Zeeman states, which are pumped back into the trapping $|F=2, m_F=1\rangle$ state by the same MW radiation in the course of evaporation. Thus, the rubidium atoms populated in the $|2,1\rangle$ Zeeman states should be removed in order to effectively perform the sympathetic cooling of ⁴⁰K with the evaporatively cooled ⁸⁷Rb atoms. Finally, some conclusions are presented in Section 4.

2. Experimental setup

2.1. Mixtures of bosonic $^{87}{ m Rb}$ and fermionic $^{40}{ m K}$ atoms

Our experimental setup has been described in detail in Refs. [11] and [12]. Here we give it only a brief description. We use a double-chamber vacuum system, which is connected by a differential pumping tube, with a 3D collection magneto-optical-trap1 (MOT1) and six-beams MOT2. The mixture of bosonic ⁸⁷Rb and fermionic ⁴⁰K is loaded in MOT1 from the background vapour released by a reservoir, where ⁴⁰K vapour is produced by a home-made enriched ⁴⁰K dispensers. [13] Then we transfer the atoms of two species from MOT1 to MOT2 by pulse pushing beam. We can obtain about 10⁹ ⁸⁷Rb atoms and 10⁷ ⁴⁰K atoms in MOT2, respectively. Once MOT2 is filled, with brief compressed MOT and molasses phases, the trapping beams are switched off and the

atoms are optically pumped into the $|F=2, m_F=2\rangle$ and |F| = 9/2, $m_F = 9/2$ doubly polarized states of ⁸⁷Rb and ⁴⁰K, respectively. After that, the atoms are captured in a magnetic quadrupole field immediately, and then the current of these coils is increased from 15A to 25A in 600 ms, which compresses the cold ensemble. Subsequently, turn on the Ioffe coil and increase the current to 36 A, and at the same time the current in quadrupole coils is also increased to 36 A, which produce a magnetic trap in Quadrupole-Infe-Configuration (QUIC). This process converts the quadrupole potential into a harmonic trapping potential, in which the bias field is about 1.5 G and the $^{40}\mathrm{K}$ axial (radial) trapping frequency is $2\pi \times 23.9~\mathrm{Hz}$ $(2\pi \times 236.6 \text{ Hz})$. The corresponding ⁸⁷Rb trap frequencies are a factor of $\sqrt{m_{\rm Rb}/m_{\rm K}} \approx 1.47$ smaller, where $m_{\rm Rb}$ and $m_{\rm K}$ are the atomic masses of $^{87}{\rm Rb}$ and ⁴⁰K, respectively.

Once the atoms are loaded into the QUIC trap, atom numbers and temperatures are extracted by absorption imaging of the atomic clouds after a variable time of free expansion. We use the two-species imaging detection technique for taking two absorption images for two different species respectively in a single experimental run. We divide the CCD into three areas. The first area is the image area $(1024 \times 340 \text{ chip})$ which is located at the top of CCD, the other two areas are used as the storage areas (1024×680 chip) blocked by a mask for two species respectively. In our experiment, one experimental run consists of three imaging sequences (three frames). The first frame consists of two absorption images, one is of the ⁴⁰K cloud and the other of ⁸⁷Rb cloud. The ⁴⁰K cloud is first imaged after 3-5 ms time of flight, before the beginning of the exposure. The exposure flash of probe light is typically 50 μ s long and controlled by using an AOM. After recording ⁴⁰K cloud, the image of ⁴⁰K is shifted into storage area in a shift time of about 1.4 ms. Then the image area is exposed by Rb probe light to image the ⁸⁷Rb cloud after 20–30 ms time of flight. After an image of ⁸⁷Rb is captured, the image is also shifted into storage area. Then we allow for approximately 250 ms read-out time into computer for the two images. Then we perform the second frame, which consists of the two reference images taken in the same way, however without the atomic cloud. The last frame has the two dark images without probe lights. Afterwards, the optical density of two species is computed separately and displayed on the computer screen with the configurable false colour.

The probe beams for both species are overlapped with a polarizing beam splitter (PBS) and pass through the same imaging optics. Typical initial conditions in the QUIC trap for Rb are the atom number of $2\text{--}3\times10^8$ and the temperature of 200–300 μ K. The corresponding parameter of K cannot be measured directly, as the optical density is too small to be accurately determined from absorption images. Now we have an excellent starting point to achieve runway evaporation.

2.2. RF and MW radiation

The RF radiation is produced by function generator (SRS DS345), and the amplitude of the output RF radiation is controlled by using a voltage-controlled radio frequency attenuator. Then the RF radiation is amplified by a power amplifier (Mini-circuit ZHL-5W-1). We use a simple three-loop coil to deliver RF power to the atoms for their evaporation and connect a high power RF resistance of 50 Ω in series with RF coil in order to achieve the impedance matching for better coupling. The evaporative range of RF is 1–30 MHz. We place the coil directly inside the inner diameter of the quadrupole trap coil and just outside the glass cell as shown in Fig. 1.

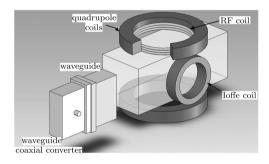


Fig. 1. Schematic of the experimental apparatus, including the magnetic trap setup, glass cell, radio frequency coil and microwave evaporation setup.

The RF induced evaporation can be described with the dressed atom formalism,^[14] where the different Zeeman states $m_{F'}$ of the atoms are coupled to an RF field which is assumed to be linearly polarized

$$\mathbf{B}_{\mathrm{RF}}(t) = B_0 \cdot \cos(\omega t) \,\hat{e}_{\mathrm{RF}}.\tag{1}$$

The coupling matrix element between levels $|F, m_F\rangle$ and $|F, m_F\rangle$ is

$$(1/4) \cdot g\mu_{\rm B} \cdot B_0 \left(\hat{e}_{\rm rf} \times \hat{e}_z\right) \sqrt{F(F+1) - m_F(m_F+1)} ,$$
(2)

where g is the Landé factor and the trapping bias magnetic field is along the quantization axis \hat{e}_z . From Eq. (2), we know that the oscillating magnetic field which is used to drive different Zeeman transitions $\Delta m_F = \pm 1$ requires to be perpendicular to the axis of quantization (the bias magnetic field). The RF coupling between adjacent Zeeman sublevels results in an adiabatic multiphoton transition to a non-trapping state, leading to efficient RF induced evaporative coolings.

The details of our microwave apparatus are presented in Ref. [15]. The MW radiation is produced by microwave signal generator. The frequency sweep and the MW switch are computer-controlled and synchronized to the experimental cycle. The MW radiation delivered to atoms by waveguide which has a rectangular shape and produces an oscillating magnetic field perpendicular to the linear antenna inside the waveguide coaxial converter. The oscillating field which is used to drive these transitions is perpendicular to the axis of quantization.

3. Experimental results

Simultaneous quantum degeneracy of the mixture gases is achieved by evaporative cooling of ⁸⁷Rb and sympathetic cooling of ⁴⁰K. This scheme circumvents the problem of vanishing elastic cross section for only spin-polarized fermions at ultracold temperatures. Here, we investigate RF and MW induced evaporative coolings respectively for the mixture of ultracold ⁸⁷Rb and ⁴⁰K atoms in order to explore sympathetic cooling efficiency between the two species.

3.1. RF and MW evaporative coolings

First we investigate RF induced evaporative cooling. When only loading Rb atoms and by sweeping the RF from 30 MHz to 1 MHz over a period of 43 s, the most energetic Rb atoms are removed and the remaining atoms arrive at lower temperatures. The phase transition occurs at a temperature of $T_{\rm c} \approx 500$ nK. We can achieve pure Bose–Einstein condensate (BEC) of 87 Rb with the number of atoms about 2×10^5 .

When Rb and K atoms are loaded simultaneously, sympathetic cooling of $^{40}{\rm K}$ atoms to quantum degeneracy takes place by selectively evaporating $^{87}{\rm Rb}$, while $^{40}{\rm K}$ is cooled in the bath of $^{87}{\rm Rb}$ atoms. Both $^{40}{\rm K}$ in the $|9/2,9/2\rangle$ state and $^{87}{\rm Rb}$ in the $|2,2\rangle$ state have the same magnetic moments and are subjected

to the same trapping potential, but have different Zeeman splittings at the same magnetic field (the energy splitting of $^{87}{\rm Rb}$ is 2.25 times that of the $^{40}{\rm K}.$ For a given cut-off RF, the magnetic field at which the $^{87}{\rm Rb}$ in the $|2,2\rangle$ state satisfies the resonance condition for spin-flips is smaller than that for the $^{40}{\rm K}$ in the $|9/2,9/2\rangle$ state, so the RF induced evaporative cooling does not cause a significant loss for the $^{40}{\rm K}$ atoms.

Quantum degeneracy for the 87 Rb gas is characterized by the emergence of a bimodal distribution in the absorption image taken after time-of-flight expansion. The effect of quantum degeneracy on fermions is more subtle. The density distribution in the period of time of flight becomes more 'flat topped' than that for a classical gas due to the Pauli pressure. We fit the two-dimensional density distribution of a spin-polarized Fermi gas after time-of-flight expansion by using a semiclassical expression^[16] to extract the 40 K atoms number, Fermi temperature and the actual temperature of the gas. In our experiment, we can obtain up to 8×10^5 degenerate fermions 40 K with the degeneracy parameter $T/T_F=0.48$.^[12]

With loading only Rb atoms, microwave forced evaporative cooling of $^{87}{\rm Rb}$ is performed on the ground state hyperfine transition between $|F=2\rangle$, $m_F=2\rangle$ and $|F=1\rangle$, $m_F=1\rangle$ as shown in Fig. 2.

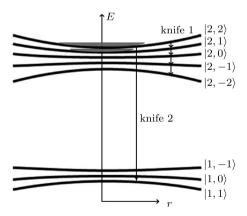


Fig. 2. Microwave and Radio frequency induced transitions for evaporating the ⁸⁷Rb cloud in $F=2, m_F=2\rangle$ state. The knife 1 indicates Radio frequency induced transitions, and the knife 2 shows microwave induced transitions.

The MW frequency is swept from 6.9 GHz to a final value 6.8372 GHz in about 37.4 s. By optimizing the MW power and sweeping frequency, we find that the pure BEC is hard to achieve at the end of the evaporation stage. Finally we may achieved ⁸⁷Rb Bose–Einstein condensate including the condensate and thermal atoms with the total atomic number

of 2.03×10^5 . [15] This phenomenon is caused by the presence of the 87 Rb atoms in the $|2,1\rangle$ Zeeman states, which are pumped back into the trapping |F| = 2, $m_F = 1$ state by the same MW radiation in the course of evaporation. We observe lots of Rb atoms populated in the $|F=2, m_F=1\rangle$ state shown below in Fig. 4(b), which is separated in space with a new method reported in Ref. [17]. The atoms in different trapped spin states will have a large separation due to the gravity sag and different trap frequencies when the quadrupole current in the QUIC trap is reduced. This method needs neither an additional bias magnetic field to produce the magnetic gradient for separating the spin states nor long time flight, thus may check very a small number of atoms in different trapped spin states.

When Rb and K atoms are loaded simultaneously, the sympathetic cooling of ⁴⁰K atoms in MW forced evaporative cooling is performed. We notice dramatic loss for the ⁴⁰K cloud. At the end of each stage of the evaporation ramp, we let the clouds equilibrate for 10 ms inside the trap and take the absorption image after 1 ms expansion time, which is compared with the image for the pure radio frequency induced evaporative cooling as shown in Fig. 3. As we see, the optical density of ⁴⁰K at the beginning of the two different evaporative methods is increased and there is not significant loss of ⁴⁰K atom number, which indicates the two different sympathetic coolings are effective at high temperature. When the mixture is cooled down to about a temperature of 10 μ K, the quick decreases of the ⁴⁰K atom number and the optical density occur when microwave forced evaporative cooling is used, however, the optical density of ⁴⁰K samplestill increases with using the RF evaporative cooling. At the end of the last stage of RF induced evaporation, the ⁴⁰K sample can enter the quantum degeneracy regime. This harmful effect in MW forced evaporative cooling is induced by $|F=2, m_F=1\rangle$ Rb atoms, which can be trapped in the QUIC trap and will induce a significant loss of the K atom number due to inelastic collisions and prevent ⁴⁰K atoms from entering the quantum degenerate regime. The Rb atoms transferred to the $|F=1, m_F=1\rangle$ state by the MW radiation can be pumped back to the $|F=2, m_F=1\rangle$ state after traveling some distance to become again resonant with the same microwave radiation, which was also reported in Ref. [7]. The atoms are kept in the state and accumulated in the trap when MW forced evaporative cooling is used, and then elastically




Fig. 3. False colour absorption images of ⁴⁰K in QUIC trap at four different stages of the sympathetic cooling. Panel (a) shows the ⁴⁰K atoms in the RF induced evaporative cooling stage, and panel (b) displays the ⁴⁰K atoms in the MW induced evaporative cooling stage.

collide with $|F=9/2, m_F=9/2\rangle$ doubly polarized states of ⁴⁰K.

We also find that there is an impurity of 87 Rb in the $|F=2, m_F=1\rangle$ state at the last stage of the pure RF induced evaporation as shown in Fig. 4(a). There are two possible processes to make the atoms populated in the $|F=2, m_F=1\rangle$ state: one is the process in which the initial spin-polarizing pulse fails to transfer all atoms into the fully stretched state, the other is the process in which the RF radiation transfers atoms into $|F=1, m_F=1\rangle$ state. The atom number in the $|F=2, m_F=1\rangle$ state is much smaller than that when the MW forced evaporation is used, so that there is no obvious harmful effect for the K atoms with using the RF forced evaporation.




Fig. 4. Image of two atomic clouds, with Stern–Gerlach field used to separate 87 Rb atoms in $|F=2, m_F=1\rangle$ state (left) from atoms in $|F=2, m_F=24\rangle$ (right). Panel (a) shows the image after the RF induced evaporative cooling, panel (b) exhibits the image after the MW induced evaporative cooling and panel (c) displays the image after the modified evaporative cooling.

3.2. Improved evaporative cooling

In order to remove atoms in $|F=2,m_F=1\rangle$ state, we choose the fixed microwave frequency to transfer $|F=2,m_F=1\rangle$ atoms to the $|F=1,m_F=0\rangle$ untrapped state at the bottom of QUIC trap. Using the RF evaporation ramp and fixing the MW during evaporation, we may obtain up to degenerate fermions 40 K, in which the number of 40 K fermions reaches 10^6 and degeneracy parameter $T/T_F=0.30$. The 40 K atom number is increased by 20% compared with that with using only the RF induced evaporative cooling. From Fig. 4(c), we can find that the atoms in the $|F=2,m_F=1\rangle$ state are not removed completely, with the fixed microwave frequency used. Possibly this needs a very accurate turning of the microwave

frequency.

4. Conclusions

We have investigated the sympathetic cooling of 40 K by 87 Rb that is evaporatively cooled with RF radiation and MW radiation on the ground-state hyperfine transition. We find that the presence of rubidium atoms in the $|2,1\rangle$ Zeeman states during evaporative cooling gives rise to a large loss of the K samples due to inelastic collisions. Thus, the rubidium atoms populated in the $|2,1\rangle$ Zeeman states should be removed in order to effectively perform sympathetically cooling 40 K with the evaporatively cooled 87 Rb atoms.

References

- Truscott A G, Strecker K E, McAlexander W I, Partridge G B and Hulet R G 2001 Science 291 2570
- [2] Schreck F, Khaykovich L, Corwin K L, Ferrari G, Bourdel T, Cubizolles J and Salomon C 2001 Phys. Rev. Lett. 87 080403

- [3] Günter K, Stöferle T, Moritz H, Köhl M and Esslinger T 2006 Phys. Rev. Lett. 96 180402
- [4] Shin Y, Schirotzek A, Schunck C H and Ketterle W 2006 Phys. Rev. Lett. 101 070404
- [5] Ospelkaus C, Ospelkaus S, Humbert L, Ernst P, Sengstock K and Bongs K 2006 Phys. Rev. Lett. 97 120402
- [6] Modugno G, Ferrari G, Roati G, Brecha R J, Simoni A and Inguscio M 2001 Science 294 1320
- [7] Silber C, Guünther S, Marzok C, Deh B, Courteille Ph W and Zimmermann C 2005 Phys. Rev. Lett. 95 170408
- [8] Zirbel J J, Ni K K, Ospelkaus S, Nicholson T L, Olsen M L, Wieman C E, Ye J, Jin D S and Julienne P S 2008 Phys. Rev. A 78 013416
- [9] Haas M, Leung V, Frese D, Haubrich D, John S, Weber C, Rauschenbeute A and Meschede D 2007 New J. Phys. 9 147

- [10] Ciampini D, Courtade E, Sias C, Cossart D, Carelli G, Mango F, Morsch O and Arimondo E 2006 Opt. Commun. 257 340
- [11] Wei D, Xiong D Zh, Chen H X, Wang P J, Guo L and Zhang J 2007 Chin. Phys. Lett. 24 1541
- [12] Xiong D Zh, Chen H X, Wang P J, Yu X D, Gao F and Zhang J 2008 Chin. Phys. Lett. 25 843
- [13] Wei D, Xiong D Zh, Chen H X and Zhang J 2007 \it{Chin} . $\it{Phys. Lett.}$ 24 679
- [14] Ketterle W and van Druten N J 1996 Adv. At. Mol. Opt. Phys. 37 181
- [15] Xiong D Zh, Wang P J, Fu Zh K and Zhang J 2010 Chin. Opt. Lett. 8 351
- [16] Butts D A and Rokhsar D S 1997 Phys. Rev. A $\bf 55$ 4346
- [17] Xiong D Zh, Wang P J, Fu Zh K and Zhang J 2010 Opt. Exppress 18 1649